



Project_	
ltem #	
Quantity	

36" RESTAURANT RANGES

AR-6 AR-12G-4B AR-24G-2B AR-36G

STANDARD FEATURES

- Commercial gas range 36" wide and 32 1/2" depth.
- Cooking height 36".
- Stainless steel sides, front and 6" deep front landing ledge.
- Adjustable steel legs (casters optional).
- Choose: 6" high stainless-steel stub back, high riser or high riser with shelf at no charge.
- Two year limited warranty, parts and labor.

OPEN BURNERS

- 12" x 12" cast-iron top grates.
- 32,000 BTU/hr lift-off open burners.
- Removable full width drip pan under burner.
- 18" x 18" wide burner available.

STANDARD OVEN

- Steel oven burner rated at 35.000 BTU/hr.
- Oven dimensions: 26 1/2"W x 22 1/2"D x 13 1/2"H.
- Thermostat ranging from 250°F to 500°F (121°C to 260°C).
- Oven Door: Spring assisted, counterweight door.
- Two chrome plated oven racks (additional racks optional).
- Two fixed rack positions.
- Porcelain enamel oven interior for easy cleaning.
- 100% safety gas shut off.

CONVECTION OVEN (In place of standard oven)

- Steel oven burner rated at 30,000 BTU/hr.
- Oven dimensions: 26 1/2"W x 22 1/2"D x 13 1/2"H.
- Two chrome plated oven racks (additional racks optional).
- Chrome rack guides with five tray positions.
- Convection oven fan improves heat transfer for a faster cook time.
- Thermostat ranging from 250°F to 500°F (121°C to 260°C).

INNOVECTION OVEN[®] (In place of standard oven)

- Steel oven burner rated at 30,000 BTU/hr.
- Oven dimensions: 26 1/2"W x 22 5/8"D x 13 1/2"H.
- Two chrome plated oven racks (additional racks optional).
- Two fixed rack positions.
- Thermostat ranging from 250°F to 500°F (121°C to 260°C).
- The low speed blower motor circulates heat to provide a uniform heating pattern.
- Great for baked goods.

GRIDDLES

- 1" thick steel griddle plate.
- 3" wide grease collector.
- One burner every 12", rated at 20,000 BTU/hr.
- Stainless steel pilot for each burner for automatic ignition.
- Manual control valve for each burner. (Thermostatic control optional).

AVAILABLE OPTIONS

- Swivel Casters (set of four two with front brakes).
- Storage Cabinet Base. (In place of standard oven).
- Thermostatic Control Griddle.







Model Shown AR-6

Shown with optional casters.

DESCRIPTION

American Range, restaurant range size 36" x 32-1/2" x 56"

Stainless steel front, sides, backriser, shelf and 6" adjustable legs. Removable full width drip pan. Choose 32,000 BTU/hr. open burners with anti-clog lift-off burner heads or 20,000 BTU/12" section griddle or a combo burner griddle. Heavy-duty cast iron grates, 12" \times 12". Burner knobs are cool to the touch, high temperature material. One oven: 35,000 BTU/hr. standard oven, 30,000 BTU/hr. for convection or innovection with porcelain interior and inside door panel, oven interior measures 26-1/2"W \times 22-1/2"D \times 13-1/2"H. Oven thermostat adjusts from 250°F to 500°F. All ovens supplied with two rack. Oven door with a spring assisted, counterweight mechanism requiring no adjustment. Rear gas connection and pressure regulator.

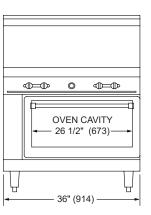


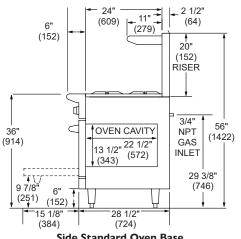


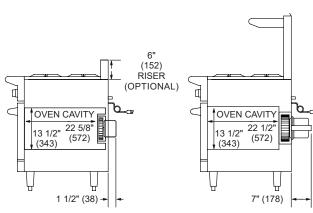




36" RESTAURANT RANGES with 26 1/2" oven







Front Oven Base

Side Standard Oven Base

Side Innovection Oven Base

Shipping Weight*

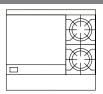
Side Convection Oven Base

IOP						
	X	X	X		(X
		X		2		X

MODEL	BTU	(KW)	BURNER	S GRIDDLE SIZE	LBS	(KG)
AR-6	227,000	(67)	6	N/A	406	(184)
AR-6-NV	222,000	(65)	6	N/A	490	(222)
AR-6-C	222,000	(65)	6	N/A	479	(217)
AR-6-SB	192,000	(56)	6	N/A	340	(154)

((X
	X		X

AR-12G-4B	183,000	(54)	4	12" (305 MM)	425	(193)
AR-12G-4B-NV	178,000	(52)	4	12" (305 MM)	509	(231)
AR-12G-4B-C	178,000	(52)	4	12" (305 MM)	498	(226)
AR-12G-4B-SB	148,000	(44)	4	12" (305 MM)	355	(161)



AR-24G-2B	139,000	(41)	2	24" (610 MM)	440	(200)
AR-24G-2B-NV	134,000	(40)	2	24" (610 MM)	524	(238)
AR-24G-2B-C	134,000	(40)	2	24" (610 MM)	513	(233)
AR-24G-2B-SB	104,000	(31)	2	24" (610 MM)	370	(168)



AR-36G	95,000	(28)	N/A	36" (914 MM)	455	(206)
AR-36G-NV	90,000	(27)	N/A	36" (914 MM)	539	(244)
AR-36G-C	90,000	(27)	N/A	36" (914 MM)	528	(239)
AR-36G-SB	60,000	(18)	N/A	36" (914 MM)	385	(175)

Specify type of gas and altitude if over 2000 feet.

Please specify gas type when ordering.

COMBUSTIBLE WALL **CLEARANCES:**

For use only on noncombustible floors. Legs or casters are required, or 2" (51) overhang is required when curb mounted. Clearance from non-combustible walls is 0". When unit is placed next to combustible walls, clearances must exceed 12" (305) from sides, and 4" (102) from rear.

Commercial cooking equipment requires an adequate ventilation system. For additional information, refer to the National Fire Protection Association's standard.

NFPA96 "Vapor Removal from Cooking Equipment." (NOTE: For North America only)

"C" = Convection Oven, "NV" = Innovection Oven, "SB" = Storage Base, "G" = Manual Griddle Top. Griddle on the left. Contact factory for other options.

CONVECTION OVEN ELECTRICAL						
VOLTAGE	PHASE	AMPS				
120	1	4				

INNOVECTION OVEN ELECTRICAL							
VOLTAGE	PHASE	AMPS					
120	1	1					

MANIFOLD PRESSURE NATURAL GAS PROPANE GAS MANIFOLD					
5.0" W.C.	10.0" W.C.	3/4" (19MM)			

NMFCCODE: 25970-2 Class: 85

*Shipping weight includes packaging and is approximate.

15 amps three prong cord provided





